

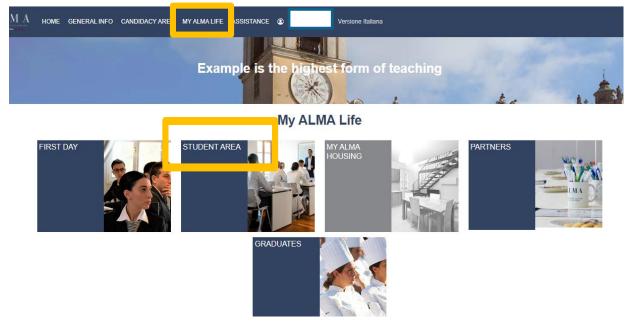
# INSTRUCTIONS FOR USING THE APP FOR FINAL EXAM

# **1 – Connect to the APP MYALMALIFE** myalmalife.scuolacucina.it/#/

#### 2 – Enter your login credentials

Examp	ole is the highest form of teaching	
USERNAME	Personal profile PASSWORD	
Enter Username	Password	O

### 3 - Follow the path below:



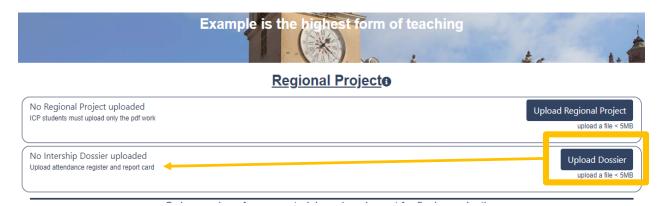




# 4 – Upload the three-course menu and PDF work Both must be uploaded in a single file



## 5 – Upload the Intership Dossier



The Internship Dossier consists of:

- Attendance record
- Evaluation form

Both must be uploaded in a single file (should not exceed 5MB) by the start date of the exam session.

Failure to upload the dossier will cause a 0 evaluation of the internship period.

#### 6- Fill in the fields related to the dishes

	Order vouc	hers for raw materials and equi	pment for final examinatior	1	
	DISH N.1			Edit	
	DISH N.2			Edit	
	DISH N.3			Edit	
		Need help?			
	/				_
	of the dish				
	r dish name			(	D
Type of	f dish 📕				
				(	D

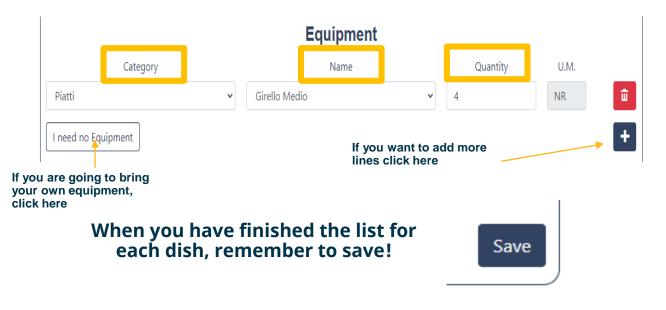
#### 7 – Choose the category, the ingredients, quantity etc.

Category I need no Ingredients	0	Name	*	Quantity	U.M.	ີ +
BEVANDE	~	VINO BIANCO SECCO	~	0,050	L	Û
VEGETALI	~	LIMONE NON TRATTATO	•	0,060	KG	Û
CONDIMENTI	~	SALE FINO	•	0,015	KG	Ē
CONDIMENTI	~	OLIO D'OLIVA EXTRAVERGINE "MATERIA PI	~	0,100	L	Û
CONDIMENTI	~	RAFANO CREMA	~	0,050	KG	Û
I need no Ingredients						<b>,</b> +

If you are going to bring your own ingredients, click here

Click on here if you need more lines

8 – Fill in the fields related to the equipment for each dish



.....and repeat the procedure for DISH 2 and DISH 3

Saving will only take place if all fields are filled in!